





MIS UNI

- Repicci JA, Eberle RW: Minimally invasive surgical technique for unicondylar knee arthroplasty. J South Ortho Assoc, 1999, 8, 20-28.
- Price AJ, Webb J, Topf H, Dodd CA, Goodfellow JW, Murray DW:
 Rapid recovery after Oxford unicompartmental arthroplasty through a short incision.
 J Arthroplasty, 2001, 16(8), 970-976.
- Muller PE, Pellenghar C, Witt M, Kircher J, Refior HJ, Jansson V: Influence of minimally invasive surgery on implant positioning and the functional outcome for medial unicompartmental knee arthroplasty. *J Arthroplasty*, 2004, 19(3), 296-301.
- Argenson JN : The mini incision: routine approach. Orthopedics, 2004, 27(5), 482.
- Romanowski MR, Repicci JA: Minimally invasive unicondylar knee arthroplasty: eight-year follow-up. J Knee Surg, 2002, 15(1), 17-22.
- Fisher DA, Watts M, Davis KE: Implant positioning in knee surgery: a comparison of minimally invasive, open unicompartmental, and total knee arthroplasty. J Arthroplasty, 2003, 18(7 Suppl 1), 2-8.

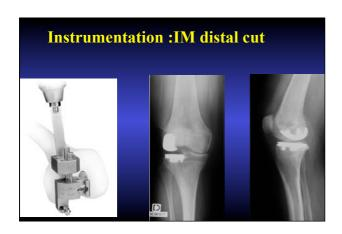


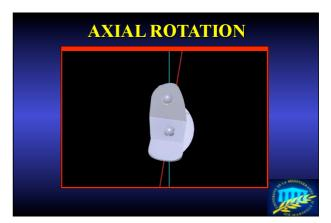




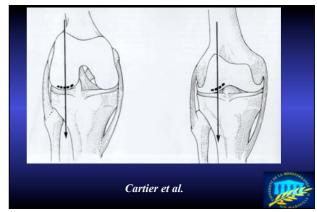


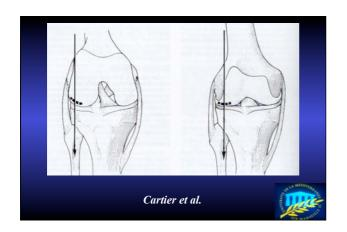








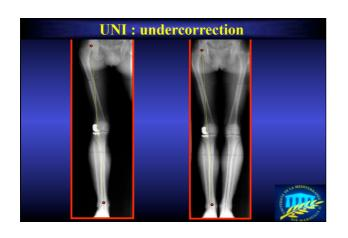






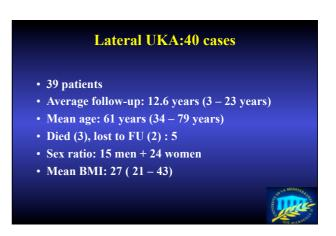







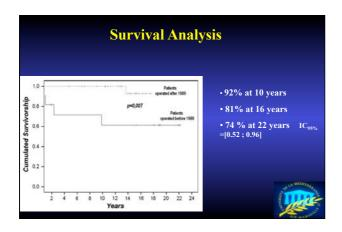


Lateral UKA • Retrospective study: 1982 – 2004 • Unicompartmental Knee Arthroplasty: 881 cases • Lateral compartment involved in 178 cases: - 115 medial UKA + lateral UKA - 19 medial UKA + lateral UKA + PFA - 4 lateral UKA + PFA - 40 isolated lateral UKA









Results Lateral UKA

- •Pennington et al, J Arthroplasty, 2006: 29 knees, Average Follow-Up of 12.4 Years, no revision, excellent or good results
- Ashraf et al,: JBJSBr 2002: 88 knees, 74.5% survival at 10 years, excellent or good results for 78% of knees
- Odera et al, J Arthroplasty, 2001:18 knees at 5 years, 2 revisions, excellent or good results for 89% of knees
- Gunther et al, Knee, 1996: 53 knees at 10 years, 11 revisions (6 bearing dislocations), survival 67%

